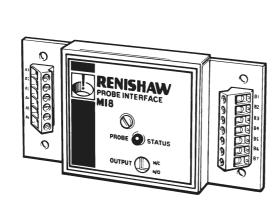
MI 8 interface unit

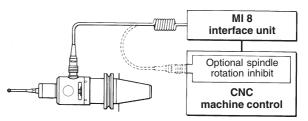
The MI 8 interface processes signals from Renishaw hard wired probes and converts the signals into voltage free solid state relay (SSR) output, for transmission to the CNC machine control.



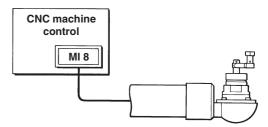
MI 8 INTERFACE UNIT

(Variant for DIN rail mounting also available)

Ideally install the interface in the CNC machine control cabinet. Take care to avoid potential sources of interference, such as three phase transformers and motor controllers.



Inspection probe - hard wired to CNC control, via manual plug-in flexible cable.



Tool setting probe, mounted on indexing arm or Renishaw manual arm - hard wired to CNC control.

APPLICATIONS

- Hard wired spindle probe for CNC machining centres.
- **2.** Hard wired tool setting probe for CNC lathes and machining centres.

PROBE STATUS LED (Light Emitting Diode)

The front panel LED is lit when power is on and the probe stylus at rest. The LED is off when the stylus is deflected. A remote LED (not supplied by Renishaw) can be connected and positioned where it is visible to the machine operator, if the MI 8 is not is view.

POWER SUPPLY

The MI 8 can draw its supply from the CNC machine 15 to 30V dc and presents a load of up to 50mA. Alternatively a Renishaw PSU3 power supply unit supplies power when a 24V supply is not available from the machine control.

WARNING

The MI 8 interface must NOT be used with an In-line signal conditioning module (SCM).

Renishaw high precision tool setting arms (HPA) and some TS20 probes are supplied with a SCM. The SCM provides an OCT output, if an SSR output is required, then a Renishaw SRR convertor must be incorporated between the SCM and the CNC machine control (see Data Sheet H-2000-2117 SSR convertor).

SPECIFICATION

Supply voltage 15 to 30V dc maximum

Supply voltage 16,5 to 28,5V with 3V peak to peak

(with ripple) ripple at 100 Hz.

Supply current 50mA nominal.

Supply protection 80mA (T) anti-surge fuse (FS1).

Probe input Normally closed, open for trigger.

MI 8 output Voltage free - solid state relay (SSR)

Normally open (N/O) or normally closed (N/C), selected by switch SW1.

Maximum current 50mA peak. Maximum voltage ±50V peak.

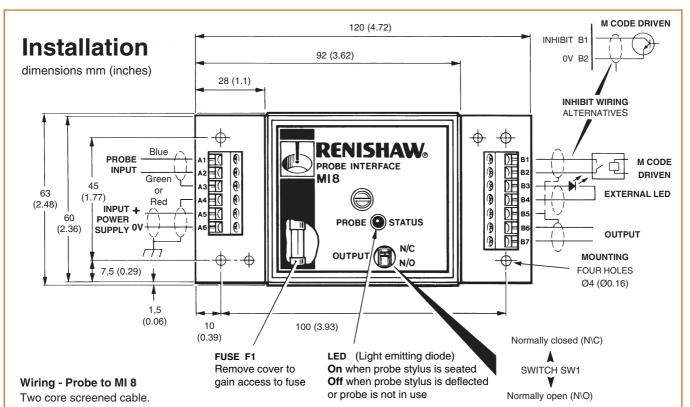
Environment Storage temperature range

-10° to 70°C (14° to 158°F).

Operating temperature range 5° to 50°C (41° to 122°F).



DATA SHEET



Each core Ø2.5mm (Ø0.10in) maximum.

Maximum permitted length - 30m (98ft).

Inhibit input

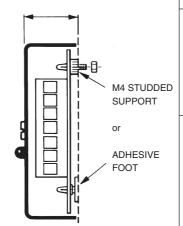
Shorting together terminals B1 and B2 (less than 100 Ohms) will force the output into the seated state, irrespective of actual probe status. Breaking contact between terminals B1 and B2 (more than 50K Ohms) will remove the inhibit function.

Applications with two probes

When a machine has two probes, the CNC controller must be able to control which probe is used. e.g. Hard wired tool setting probe using an MI 8 interface or inspection probe with optical transmission and MI 12 interface. The MI 8 contains a remote inhibit input which allows the CNC controller to inhibit the MI 8 while the inspection probe is in use.

Remote probe status LED (not supplied by Renishaw) Outputs are available for a remote probe status LED. Nominal current is 10mA.

Connection is made between terminals B3 and B4.



TERMINAL BLOCK			
Pin	Description		
A1	PROBE INPUT		
A2	PROBE INPUT		
А3	SUPPLY SCREEN		
A4	SUPPLY SCREEN		
A5	SUPPLY +ve		
A6	SUPPLY 0V		
B1	INHIBIT active		
B2	INHIBIT 0V _ low		
В3	EXTERNAL LED +ve		
B4	EXTERNAL LED -ve		
B5	SCREEN		
B6	OUTPUT SSB		
В7	ОИТРИТ		

Parts List - Please quote the Part No. when ordering equipment

Туре	Part No.	Description
MI 8	A-2037-0010	MI 8 interface unit complete with four M4 studded supports, nuts and four adhesive feet.
MI 8/DIN mount	A-2037-0020	MI 8 Interface for DIN rail mounting.
Fuse	P-FS01-0080	80mA (T) anti-surge fuse.
PSU3	_	See Data Sheet H-2000-2200 PSU3 power supply unit.

Renishaw plc

New Mills, Wotton-under-Edge, Gloucestershire. GL12 8JR, UK

+44 (0)1453 524524 [07000 RENISHAW]

Fax +44 (0)1453 524901

Telex 437120 RENMET G uk@renishaw.com

www.renishaw.com

Australia - Renishaw Oceania Pty., Ltd. +61 3 9553 8267 Tel Fax +61 3 9592 6738 australia@renishaw.com

Renishaw Latino Brazil Fax +55 11 4195 1641 brazil@renishaw.com

ople's Republic of Ch Renishaw Representative Office +86 10 6410 7993 +86 10 6410 7992 email china@renishaw.com

- Renishaw S.A. France +33 1 64 61 84 84 france@renishaw.com

Germany - Renishaw GmbH Tel +49 7127 9810 +49 7127 88237 email germany@renishaw.com Hong Kong - Renishaw (Hong Kong) Ltd. +852 2753 0638 Tel

+852 2756 8786 hongkong@renishaw.com - Renishaw Metrology Systems Private Ltd. +91 80 5320 144

+91 80 5320 140

+62 21 428 70153 +62 21 424 3934

Italy - Renishaw S.p.A. +39 011 966 10 52 +39 011 966 40 83 Tel Fax email italy@renishaw.com

- Renishaw K.K. Tel +81 3 5332 6021 +81 3 5332 6025 email iapan@renishaw.com

The Netherlands - Renishaw International BV Tel +31 76 543 11 00 +31 76 543 11 00

email japan@renishaw.com

Part no. H-2000-2191-02-C

Renishaw Representative Office Tel +65 897 5466 +65 897 5467 email singapore@renishaw.com

+82 2 565 6878 +82 2 565 6879 southkorea@renishaw.com - Renishaw Iberica S.A. Fax +34 93 478 16 08 spain@renishaw.com land - Renishaw A.G. Fax +41 55 410 66 69 switzerland@renishaw.com - Renishaw Representative Office +886 4 251 3665 Fax +886 4 251 3621 email taiwan@renishaw.com Renishaw Inc. +1 847 286 9953 +1 847 286 9974

South Korea - Renishaw Liaison Office

© 1995 Renishaw Issued 04.01 Renishaw reserves the right to change specifications without notice